



FORTRESS"





Made in the USA

Family Founded, Privately Owned

What sets Fortress apart? In a word: **POWER**.


ShearCore combines hydraulic and geometric excellence to produce a shear that is unmatched in real-world performance.

FORTRESS Shear Specifications

Model	Approx. Shear Weight (kg.)	Jaw Opening (mm.)	Jaw Depth (mm.)	Reach (mm.)	Minimum Excavator Boom Mount (ton)	Minimum Excavator Stick Mount (ton)			
FS25R	2,676	584	483	2,642	14	20			
FS35R	3,266	660	584	2,870	18	30			
FS45R	5,080	711	711	3,251	23	41			
FS55R	5,897	762	762	3,556	26	50			
FS75R	7,121	813	813	3,658	34	58			
FS85R	7,938	889	965	4,064	37	75			
FS95R	9,798	991	1,067	4,140	48	84			
FS145R	12,973	1,092	1,168	4,369	66	113			
FS175R		Contact Us							
FS245R	22,952	1,219	1,321	5,232	Contact us	Contact us			

Models listed are rotating shears. Non-rotating models are available in FS45-FS245. Weights may vary depending on configuration options. FS25-FS35 listed weight is typical 3rd member universal. FS45-FS245 listed weight is typical 2nd member universal mount.

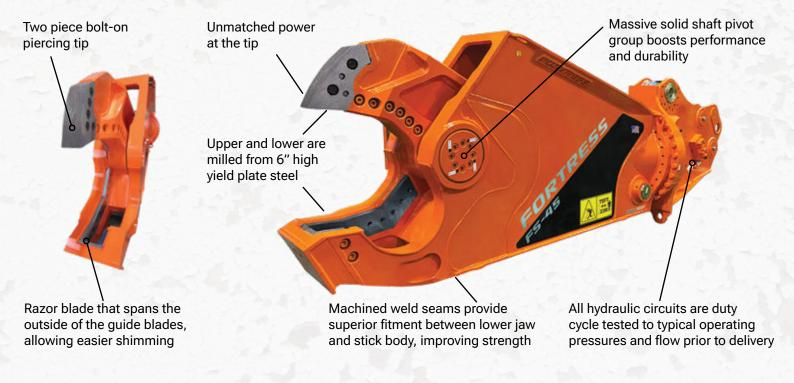
MOBILE SHEARS



More power requires more strength and rigidity. Our unique manufacturing capabilities

allow us to utilize 6" high-yield plate and use fewer overall components.

Fewer components mean less welds creating a structurally superior shear.





FORTRESS







Made in the USA

Family Founded, Privately Owned

PRIMARY DEMOLITION REDEFINED

The Fortress FC is a new class of tool with unique construction and capabilities.

The FC line utilizes a solid upper with no welds and press-fit pivot group (like our shears) allowing for tolerances tight enough to shear rebar all the way out to the tip.

Concrete Processor Specifications

Model	Approx. Attachment Weight (kg.)	Jaw Opening (mm.)	Jaw Depth (mm.)	Reach (mm.)	Minimum Excavator 2nd Member Mount (Metric Tons)	Minimum Excavator 3rd Member Mount (Metric Tons)
FC25	2,767	813	772	2,235	14	20
FC35	3,946	1,067	960	2,845	18	30
FC45	4,627	1,336	1,105	3,146	27	41
FC95	9,525	1,651	1,626	4,140	47	84

Weights may vary depending on configuration options. Listed weight is flat top without bracket.



OilQuick Americas is a manufacturing partner. All Fortress shears and processors can be fitted with an OilQuick Automatic Quick Coupler System

CONCRETE PROCESSOR



Structurally Superior

Unmatched Power to Weight





MANUFACTURED IN SUPERIOR, WISCONSIN



All Fortress shears are manufactured in Superior, Wisconsin, USA.

We're proud of that!

Our cutting-edge factory on Lake Superior's western tip boasts advanced manufacturing equipment, robotic welding stations, CNC machining centers, press brake, burn table, cut-off saw, and a comprehensive parts department. We also have a rebuild center and a skilled manufacturing team.

Our approach to Fortress design is straight forward: **maximize power and durability**. Leveraging our strong engineering and manufacturing expertise, we've developed attachments that are both more powerful and structurally robust.

Fortress has swiftly become the global standard in demolition and scrap recycling attachments. We're proud to be known for our innovative design, world-class engineering, and top-notch manufacturing.


Service

When you choose a Fortress attachment, you join the Fortress Family, where **exceptional service is our hallmark**. Our dedicated service team takes pride in providing top-tier support.

Our team of skilled Fortress field technicians is readily available to offer on-site technical support and training as needed. We're here to ensure your equipment operates at its best.

For swift responses to your installation, service, and parts requirements, our factory support team is always just a call or an email away.

1-715-395-5810 Service@ShearCore.com







Premium quality replacement blades for mobile and stationary shears.

Experience Matters

We have extensive expertise in the demolition and recycling industries and use that experience to design premium replacement blades that offer extended blade life, increased flexibility, and reduced cracking.

BladeCore provides blade kits, bolts, and shim kits for a variety of mobile shears including

Genesis®, Labounty®, and Fortress®.

We also provide blades for stationary shear manufacturers such as

Sierra®, Copex®, Harris®, Metso®, and Bonfiglioli®.

We stand firmly behind the notion that premium quality, paired with superior service and strong relationships, are essential to your success.

BladeCore.net

1-715-395-5813 Info@BladeCore.net 155 Main Street, Superior, WI 54480







THE NEW WORLD STANDARD

ShearCore.com

Sales +1 (715) 395-3715

Parts +1(715)395-5811

Service +1(715)395-5810

155 Main Street Superior, WI 54880 USA



ShearCore is part of Exodus Global, a family-owned company based in Superior, Wisconsin, USA









